

0161 518 3500 Alex.Brandreth@lunaim.com Seldian.Curri@lunaim.com lunaim.com

Luna MPS Active 1







As of 30/04/2025

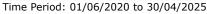
Objective

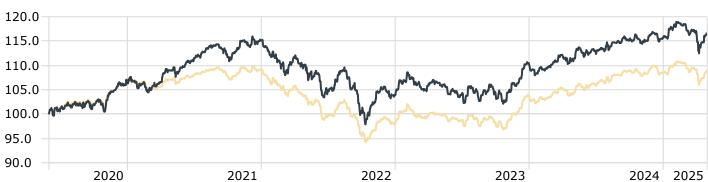
The primary objective of this portfolio is to preserve capital and therefore adopts a low risk approach. The portfolio is diversified across a range of asset classes, with greater exposure to fixed income than in equities. The portfolio aims to deliver a real return, ahead of cash over the long term.

| Key Information | |
|------------------------------|-----------------------|
| Launch Date | 01/06/2020 |
| Initial Fee | 0% |
| Luna AMC | 0.25% |
| Ongoing Charge Figure (%) ** | 0.59 |
| Running Yield (%) * | 3.05 |
| Number of Holdings | 21 |
| Performance Comparator | IA Mixed 0-35% Shares |

^{*} This is the weighted yield across the underlying holdings ** This is the weighted OCF across the underlying holdings and does not include incidental/transactional costs.

Investment Growth





-Luna MPS Active 1

116.8 —IA Mixed Investment 0-35% Shares

109.0

Total Return - Trailing

| Data Point: Return | | | | | | | | |
|----------------------------------|----------|----------|-----|--------|---------|---------|--|--|
| | 3 Months | 6 Months | YTD | 1 Year | 3 Years | 5 Years | | |
| Luna MPS Active 1 | -1.4 | 1.9 | 0.9 | 4.8 | 6.0 | _ | | |
| IA Mixed Investment 0-35% Shares | -1.2 | 0.9 | 0.5 | 4.5 | 5.0 | 11.3 | | |

Performance Calculation: All income is reinvested. Performance is shown inclusive of underlying fund charges but gross of Luna's investment management charge. Deduction of this charge will have the result of reducing the illustrated performance. A platform charge is applicable. Please refer to your investment adviser or investment administrator for details. Performance is calculated through Morningstar Direct and provided for illustrative purposes only and should not be viewed as the performance of a specific client account. The IA sector used is a relevant performance comparator for this MPS, with IA standing for Investment Association. Inception Date of 01 June 2020.

Luna Investment Management Ltd is a Company registered in England and Wales, registered number 12280396. Luna Investment Management Limited (FRN: 923454) is an appointed representative of Thornbridge Investment Management LLD (FRN: 171859) which is authorised and regulated by the Financial Conduct Authority and is the Investment Manager on the portfolio. Past performance is not a guide to future performance. The value of investments and any income from them can fall and you may get back less than you invested. Although the majority of holdings will be sterling denominated, the MPS is still exposed to currency fluctuations and fluctuations in currency value will mean that the value of your investment will move impact the holding. The information contained in this documentation has been taken from sources stated and is believed to be reliable and accurate, but without further investigation cannot be warranted as to accuracy or completeness. The MPS has a high level of liquidity because of the fact tha the underlying funds held are all daily traded, and any purchases/sales settle on a T+2 basis. For further information, please refer to our conflicts policy which is available on request



0161 518 3500 Alex.Brandreth@lunaim.com Seldian.Curri@lunaim.com lunaim.com

Luna MPS Active 1











As of 30/04/2025

Investment Team

The Luna Model Portfolios are managed by the Luna Investment Committee, that includes the Luna Chief Investment Officer, Alex Brandreth, and the Thornbridge Chief Investment Officer, James Bedford. Alex Brandreth joined Luna in March 2020 and is responsible for co-ordinating the overall investment strategy at Luna from asset allocation to security selection. Alex is supported by Seldian Curri, the Deputy Fund Manager, who joined Luna in March 2023.

Market Commentary

President Donald Trump has certainly arrived with a bang. Liberation Day came on the 2nd April, when the President outlined his plans on rebalancing global trade. This has added uncertainty to global supply changes, cast a shadow over globalisation, and dented the confidence of US consumers and businesses. The risk to the US of stagflation, a period of higher inflation and lower growth, has increased. Whether or not that tips the world's largest economy into a recession is unknown but the risks are higher. The news subsequently led to a 'run' on US assets, with equity markets lower, bond yields higher and a weakening of the US dollar.

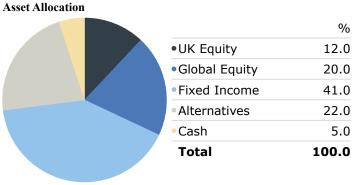
The US government bond market reaction may be one of a surprise. During periods of uncertainty investors would expect safe-haven assets to provide protection but such was the negative outlook from the developments the bond market wasn't immune from the selling pressure. In fact, it was the moves in the bond markets, that many investors believe, led to the 90 day pause on tariffs on all countries except China, with a 10% rate being applied a week later on the 9th April.

The pause was welcome and it allows businesses to plan supply chains and limit shortages of goods being imported by the US. Markets therefore rallied on the news and ended the month pretty much where they started. The US markets though were still lower to a sterling investor due to the weakening of the US dollar. However, the outlook remains uncertain given that businesses will still not know which countries and what level tariffs are being applied at.

It is difficult to predict the next steps. We are dealing with significant government policy that is changing. The longer this goes on, the greater the chance of a US recession. The sooner that trade deals are agreed then the better for all parties. April does highlight why taking a longer term approach to investing is appropriate. We have short term volatility in both directions at the moment but it is important to note that markets do tend to deliver stronger returns over the long term. Making knee jerk reactions to constant change, such as selling at the bottom, could have made for bad investment decisions in Apri

| Ton. | 111 | Holdings |
|------|-----|------------|
| TOD | 10 | 1101011128 |

| • | |
|--|--------------------------|
| | Portfolio Weighting % |
| L&G All Stocks Gilt Index I Acc | 10.1 |
| Fidelity Global Dividend W Acc | 8.1 |
| iShares \$ TIPS 0-5 ETF GBP H Dist | 6.0 |
| L&G UK Index I Acc | 6.0 |
| BNY Mellon UK Income Inst W Acc | 6.0 |
| Prem Miton Tellworth UK Sel Fd - Cl AAcc | 5.1 |
| Janus Henderson Absolute Return I Acc | 5.0 |
| L&G All Stocks Index Linked Gt Idx I Acc | 5.0 |
| Atlantic House Defined Ret B GBP Acc | 5.0 |
| Fidelity Index World P Acc | 4.9 |
| | |



Luna Investment Management Ltd is a Company registered in England and Wales, registered number 12280396. Luna Investment Management Limited (FRN: 923454) is an appointed representative of Thornbridge Investment Management LLP (FRN: 713859) which is authorised and regulated by the Financial Conduct Authority and is the Investment Manager on the portfolio. Past performance is not a guide to future performance. The value of investments and any income from them can fall and you may get back less than you invested. Although the majority of holdings will be sterling denominated, the MPS is still exposed to currency fluctuations and fluctuations in currency value will mean that the value of your investment will move impact the holding. The information contained in this documentation has been taken from sources stated and is believed to be reliable and accurate, but without further investigation cannot be warranted as to accuracy or completeness. The MPS has a high level of liquidity because of the fact that the underlying funds held are all daily traded, and any purchases/sales settle on a T+2 basis. For further information, please refer to our conflicts policy which is available on request.